

From 1/11/2021 To 30/11/2021


Gateshead

New Registrations



By Gender

Gender



BME

8 New BME Registrations (14.04%)

By Age Age 11 17.54% 12 14.04% 13 8.77% 14 15 8.77% 16 17 1.75% 18 1.75% 19 3.51% 20 21 7.02% 3.51% 22

School or teacher

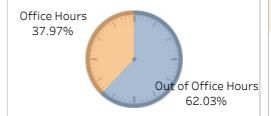
Age calcul	ated from date of registrat	tion
Heard From Top 3		
1	GP	27.27%
2	School	12.73%

9.09%

Logins

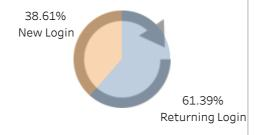


Out of Office Logins



Note: Office Hours are weekdays 9am - 5pm

Returning Logins



% of logins by returning service user (Returning = logged in more than once in period)

Feedback

100.0% would recommend this service

Usage

Chat Sessions

Nº Chats 16

Nº Service Users





Messages

Nº Messages 171

Nº Service Users 30





Articles

Number of Records

Nº Users 22





Forums

Number of Records 138

Nº Users



